

40-200 SERIES REDUCED PRESSURE PRINCIPLE BACKFLOW PREVENTER

Job Name:	Contractor:
Job Location:	P.O. Number:
Engineer:	Representative:
Tag:	Wholesale Distributor:

SPECIFICATIONS

The 2 ½" - 10" Reduced Pressure Principle Backflow Preventer shall be an Apollo® 40-200 Series. The assembly shall be manufactured in America. The epoxycoated ductile iron body shall be configured with individually-accessible top-mounted check valves. The relief valve portion shall be positioned at the bottom of the assembly with a separate center-accessed cover. The replaceable seat rings shall be bronze threaded-in type and the reversible seat discs shall be silicone rubber. The Apollo® domestic ball valve test cocks shall have stainless steel handles. The assembly shall prevent contamination of the potable water supply due to back-siphonage or backpressure from substances that are health or non-health hazards. The pressure drop across the assembly shall be documented by USC's FCCC&HR approval curves.

FEATURES

- Replaceable seat rings
- Reversible seat discs
- Individual access to check valves
- Designed for easy maintenance
- · Corrosion resistant epoxy-coated ductile iron body
- MADE IN THE USA

MATERIAL SPECIFICATIONS

Part Name	Material
Body	Epoxy-coated (FDA)
	Ductile Iron
Relief Valve Body	Bronze
Covers	Epoxy-coated (FDA)
	Ductile Iron
Check Valve Seats	Bronze
Springs	Stainless Steel
Seat Discs	EPDM & Silicone
Fasteners	Stainless Steel

PERFORMANCE RATING

Maximum Working Pressure 175 psi Hydrostatic Test Pressure 350 psi Temperature Range 33 °F – 140 °F

APPROVALS

ASSE[®] 1013, CSA[®] B64.4, IAPMO listed, USC's FCCC&HR, AWWA C-511, UL*, and FM*.

*UL and FM installations must include indicating-type shutoff valves.





ORDERING INFORMATION

4	0	_	2	<u>X</u>	<u>X</u>	_	0	X
Y-S	TRA	INEF	₹ —					
SIZE		FF\	/	/EQ	<u> </u>			

Y-STRAINER

- 0 None (Standard)
- ☐ 1 With Y-Strainer (Flanged, shipped loose)

SIZE

 \square 9-2½" \square C-6" \square 0-3" \square E-8" \square A-4" \square G-10"

SHUT-OFF VALVES (Inlet x Outlet)

- □ 1 Less Shut-off Valves (flanged-end body)
- ☐ 2 NRS Flanged x NRS Flanged
- ☐ 3 OS&Y Flanged x OS&Y Flanged
- ☐ 5 Epoxy-coated Flanged Ball Valves
- ☐ 6 OS&Y Flg x Post Indicator Flg**
- □ 7 OS&Y Flg x OS&Y Grv
- □ 8 OS&Y Grv x OS&Y Grv
- 10 OS&Y Flg x Post Indicator Grv**

^{**}Post Indicator option not available in 2 1/2" size

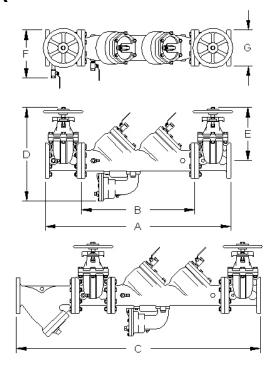
40-200 SERIES

REDUCED PRESSURE PRINCIPLE BACKFLOW PREVENTER

DIMENSIONS (in.) - WEIGHTS (lbs.)

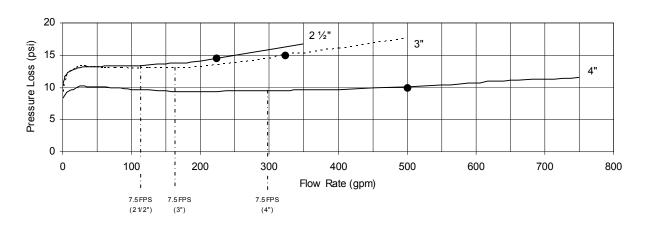
Size	2 1/2"	3"	4"	6"	8"	10"
A*	37 5/16	38 5/16	46 3/4	63 3/8	75 3/8	88 3/8
B* (flanged-end body)	22 1/16	22 1/16	28 1/2	42 1/8	52 1/8	62 1/8
C*	47 15/16	49 15/16	61 3/4	84 1/2	96 7/8	114 5/8
D (NRS)	20 7/8	21 7/8	25 3/16	30 1/2	38 1/2	44
D(OS&Y Open)	25 7/8	28 3/8	33 3/16	41 5/8	53 3/4	63 1/4
E (NRS)	11 3/8	12 3/8	14 3/4	19	22 1/2	26 1/2
E (OS&Y Open)	16 3/8	18 7/8	22 3/4	30 1/8	37 3/4	45 3/4
F	9 5/8	10 3/8	11 7/8	14 5/8	16 3/4	19 1/4
G	7	7 1/2	9	11	13 1/2	16
Test Cocks (NPT)	1/2	1/2	1/2	3/4	3/4	3/4
Net Wt. (Less Valves)	120	122	196	430	715	1443
Net Wt. (w/ OS&Y shut-off valves)	229	259	402	754	1210	2286

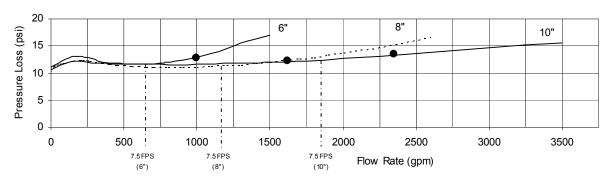
^{*} Nominal dimensions are shown. Allowances must be made for manufacturers' tolerances.



FLOW CURVES

(•) Rated flow as determined by USC's FCCC&HR and ASSE design performance standards.





Conbraco Industries, Inc. 701 Matthews Mint Hill Rd. Matthews NC 28105 USA; www.apollovalves.com; 704-841-6000