Rinnai. SENSEI

CU199i, CU160i INTERNAL (INDOOR) CONDENSING TANKLESS WATER HEATER

COMMERCIAL

FLEXIBLE VENTING OPTIONS

- Concentric or Schedule 40 PVC/CPVC
- Direct Vent (Concentric and Twin Pipe)
- Non-Direct Vent (Room Air)
- Common Vent (Direct Vent and Room Air) Vent lengths up to 150 ft with eight Tankless Water Heater units.
- Maximum Equivalent Vent Lengths:

Twin Pipe

Vent Sizes	2 in. (51 mm)	3 in. (76 mm)				
Vent Lengths	65 ft (20 m)	150 ft (46 m)				
Concentric						
Vent Sizes	2 in. X 4 in.	3 in. X 5 in.				
Vent Lengths	65 ft (20 m)	150 ft (46 m)				

EASE OF INSTALLATION AND SERVICEABILITY

- Compact Design to Save Space
- Wi-Fi Technology for Remote Monitoring and Management
- Sliding Mounting Bracket for Easy Installation
- Simple Gas Conversion

OPTIONAL ACCESSORIES

Room Air Screen, Condensate Neutralizer, ScaleCutter, Drain Down Kit, Additional Controllers, Recess Box, Recirculation Pump, DPS/MIS Switch, EZConnect[™] Cables, Cascade Cables, Control-R[™] Wi-Fi Module, Wireless Accessories, and many more. Visit rinnai.us for a complete list of accessories.

SUPER-HIGH-EFFICIENCY (CONDENSING) TANKLESS WATER HEATER

Installation Type	Internal (Indoor) Commercial Applications		
Model Numbers	CU199i (REU-N3237FFC-US)		
	CU160i (REU-N2530FFC-US)		
Approved Gas Types	Natural and Propane		
Thermal Efficiency	Up to 97%		
Uniform Energy Factor (UEF)	0.93		
Energy Factor (EF)	CU199i:	0.96	
(Canada)	CU160i: 0.95		
High Altitude Approved	Up to 10,200 ft (3,109 m)	to 10,200 ft (3,109 m)	
Water Flow Control	Water Flow Sensor, Electronic Water Control and Bypass Control		
Controller	Standard: Integrated Controller Optional: MC-91-2US		
Certifications	AHRI, ANSI Z21.10.3, CSA 4.3, and ENERGY STAR [®]		

Warranty

- Heat Exchanger: 8 years or 12,000 operation hours, whichever occurs first
- All Other Parts and Components: 5 Years
- Reasonable Labor: 1 Year

Safety Devices

Flame Failure - Flame Rod, Boiling Protection, Combustion Fan RPM Check, Over Current - Glass Fuse, Remaining Flame (OHS) and Automatic Frost Protection

Included with Purchase

Tankless Water Heater, Wall Mounting Bracket, Pressure Relief Valve and Adapter, Isolation Valve Kit, Vent Screens (x2), Vent Screen Screws (x2), and Self-Tapping Screws (x2)

Additional Features

- Complies with South Coast Air Quality Management District 14 ng/J or 20 ppm NOx Emission Levels
 - Ultra Low NOx
 - Tankless Rack System[™] Compatible
 - 1/2 in. (13 mm) Gas Line Compatible

COMMERCIAL APPLICATIONS







Demand Duo™





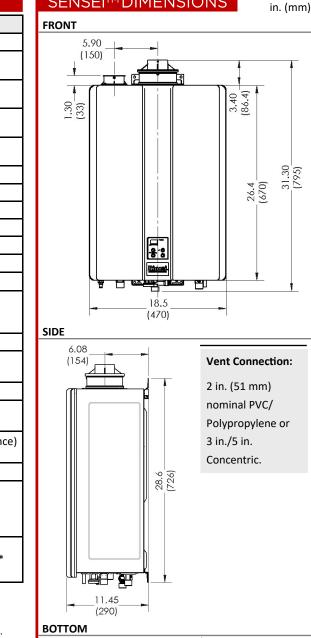


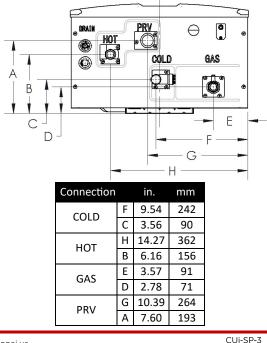
CERTIFIED TO ANSI Z21.10.3 - CSA 4.3

RINNAI.US • 1-800-621-9419

SENSEI[™] TECHNICAL SPECIFICATIONS

	SPECIFICATION	CU199i	CU160i
Dime	ensions - w, h, d	18.5 in. x 26.4 in. x 11.4 in. (470 mm x 670 mm x 290 mm)	
	num Gas umption Btu/h	15,000	
Maximum Gas Consumption Btu/h		199,000	160,000
Flow Rate ¹ (Min - Max)		0.26 - 9.8 GPM (1.0 - 37 L/min)	0.26 - 8.0 GPM (1.0 - 30 L/min)
Max Flow Rate with Parameter Adjustment		11 GPM (42 L/min)	9 GPM (34 L/min)
Weight		64 lb (29 kg)	62 lb (28 kg)
Sound Level		49 dB	48 dB
	Normal	84 W	52 W
cal	Standby	1.3 W	
Electrical	Freeze Protection	148 W	
Ele	Max Current	4 Amps	
	Fuse	10 Amps	
		 Minimum: 98° F (37° C) Default Maximum: 140° F (60° C) Default 185° F (85° C) With Parameter Adjustment 	
By-Pass Flow Control Ele		Electronic	
		 Natural: 3.5 in. w.c 10.5 in. w.c Propane: 8.0 in. w.c 13.5 in. w.c 	
Igniti	ition System Direct Electronic Ignition		
Elect	ronic Connections	 Appliance: AC 120 Volts, 60Hz. Temperature Controller: DC 12 Volts (Digital) 	
Wate	er Supply Pressure	 Minimum: 50 PSI (Recommended 60-80 PSI for max performance) Maximum: 150 PSI 	
Cont	roller Cable	Non-Polarized Two Core Cable (Minimum 22 AWG)	
Servi	ce Connections	 Gas Supply: 3/4 in. (19 mm) NPT Cold Water Inlet: 3/4 in. (19 mm) NPT Hot Water Outlet: 3/4 in. (19 mm) NPT Condensate Drain: 1/2 in. (13 mm) NPT 	
Clear	• Top: 2 in. (51 mm)* • Back: 0 in. • Bottom/Ground: 12 in. (305 mm) • Sides: 2 in. (51 mm) • Front: 0 in.** • Vent: 0 in.		• Sides: 2 in. (51 mm)***





0 in. from vent components

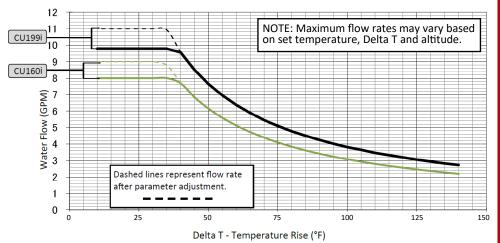
Clearance for servicing is 24 in. (610 mm) in front of water heater Add 0.25 in. (6.35 mm) for recess box **

¹ Minimum flow may vary slightly depending on the temperature setting and the inlet water temperature. Minimum activation flow is 0.4 GPM (1.5 L/min).

2 The maximum gas supply pressure must not exceed the value specified by the manufacturer.

SENSEI[™] WATER FLOW CURVE

Flow curves apply only to incoming water temperatures of 70° F (21° C) or less. For incoming water temperatures greater than 70° F (21° C), please contact Rinnai.



Rinnai America Corporation • 103 International Drive, Peachtree City, GA 30269 • 1-800-621-9419 • rinnai.us ©2018 Rinnai America Corporation. Rinnai America Corporation continually updates materials, and as such, content is subject to change without notice. Local, state, provincial, federal and national fuel gas codes must be adhered to prior to and upon installation.

08/2018 N Series Condensing Commercial Indoor Spec Sheet

SENSEI™ DIMENSIONS

31.30