GERBER

R

VITREOUS CHINA

TOILET WS-20-918

Ż

MAXWELL® 1.28 ErgoHeight™, Elongated Toilet

12" Rough-in

AVATORIES

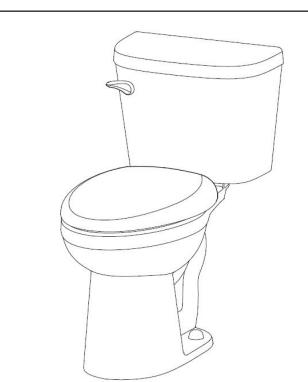
TOILETS

Features:

- 1.28 gpf/4.8 Lpf high efficiency two-piece toilet
- Elongated ErgoHeight™ bowl
- Dual-fed siphon jet
- Pilot fill valve
- 3" flush valve
- 2" glazed trapway
- Color matched front tank lever
- Optional insulated non-sweating tank (28-992)
- Optional right-handed trip lever (28-990-97)
- Available in White, Bone and Biscuit
- 2 bolt caps
- ADA Compliant

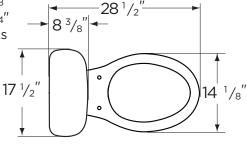
• Seat not included **Dimensions:**

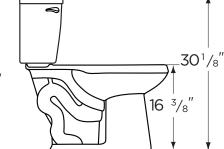
Height
Depth281/2"
Rough-in12"
Water Surface from Rim $6 \frac{1}{2}''$
Trapway2"
Water Surface
Water Seal 2 1/4"
Shipping Weight 85.5 lbs



Specifications: *Bowl*—#MX-21-928 Front Bowl

Tank—#28-990





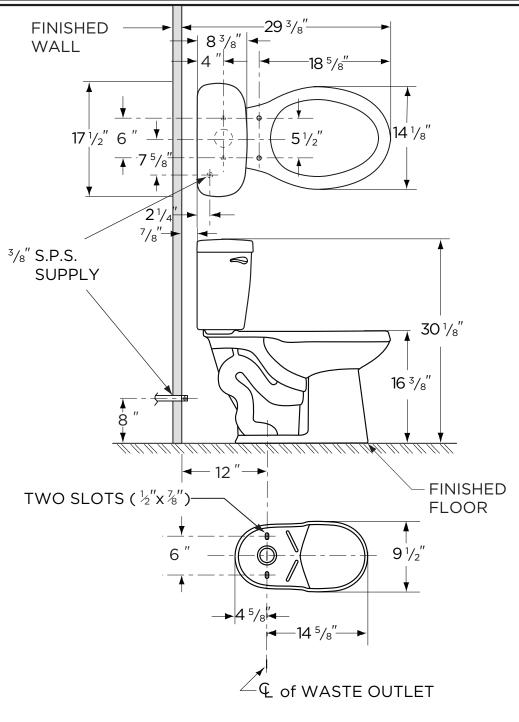
THIS FIXTURE QUALIFIES ACCORDING TO ASME TEST PROCEDURES AS A HIGH EFFICIENCY WATER CLOSET WITH AN AVERAGE CONSUMPTION OF 1.28 gpf (4.8 Lpf) OR LESS.



	Job Name		
	Date		
	Model Specified		
	Quantity		
	Customer		
)	Contractor		
	Architect/engineer		
www.gerberonline.com			

1.28 gpf (4.8 Lpf) MAXWELL® 1.28 TOILET WS-20-918 17" High Elongated, 12" Rough-in (Bowl MX-21-928 with Tank 28-990)





Z

NOTES:

All dimensions are in inches.

Illustrations may not be drawn to scale.

IMPORTANT:

Dimensions of fixtures are nominal and may vary within the range of tolerances established by ASME Standard A 112.19.2.

THIS FIXTURE QUALIFIES ACCORDING TO ASME TEST PROCEDURES AS A HIGH EFFICIENCY WATER CLOSET WITH AN AVERAGE CONSUMPTION OF 1.28 gpf (4.8 Lpf) OR LESS.