



Gravity Avalanche Two-Piece ErgoHeight™ Elongated Toilet

12" Rough-in

Features:

- Two piece toilet with Concealed Trapway for superior look with easy installation and cleaning
- Elongated Bowl (18 1/2") for optimal comfort
- Single flush 1.28 HET provides for maximum performance at optimal water savings
- Best in Class Fluidmaster Fill Valve and WDI 3" Flush Valve inside
- Front Mount Tank Lever
- Color-match bolt cover plates included
- Recommended toilet seat for top mount installation: 99-849



Specifications: #20-832 (21-832 Bowl, 28-830 Tank)

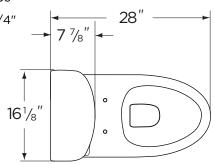
Dimensions:

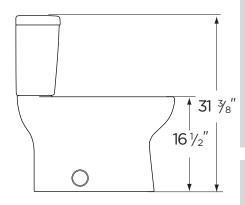
Height	31 3/8"
Width	······ 16 ½"
Depth	28"
Rough-in	12"
Trapway(min)	2"
Shipping Weight .	108 lbs
\\/-+ Cf	0.10/10/17/7.1/4//

Water Surface9-16/19" X 7-1/4"

Warranty:

• Limited Lifetime Warranty





THIS FIXTURE QUALIFIES
ACCORDING TO ASME TEST
PROCEDURES AS HIGH EFFICIENCY
WATER CLOSET WITH AN AVERAGE
CONSUMPTION OF 1.28gpf(4.8Lpf)
OR LESS

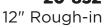
www.gerberonline.com





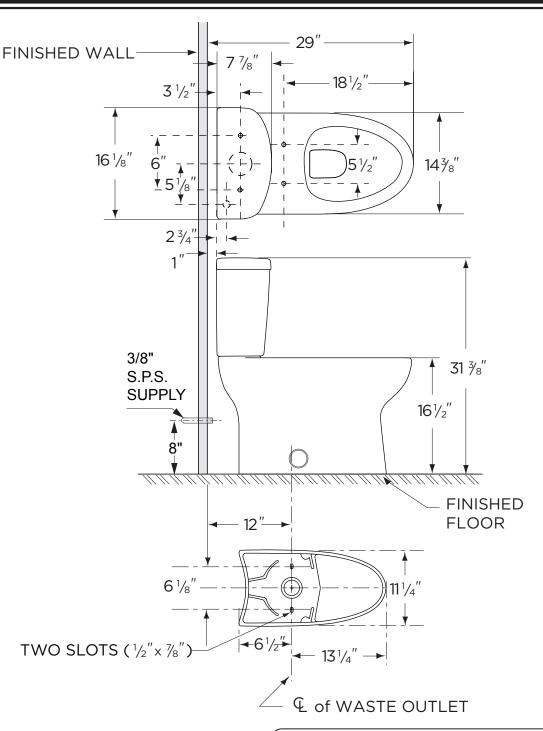






(Two-Piece)





THIS FIXTURE QUALIFIES ACCORDING TO ASME TEST PROCEDURES AS HIGH EFFICIENCY WATER CLOSET WITH AN AVERAGE CONSUMPTION OF 1.28gpf(4.8Lpf) OR LESS

IMPORTANT:

Dimensions of fixtures are nominal and may vary within the range of tolerances established by ASME Standard A 112.19.2.

THIS FIXTURE QUALIFIES ACCORDING TO ASME TEST PROCEDURES AS A HIGH EFFICIENCY WATER CLOSET WITH AN AVERAGE CONSUMPTION OF 1.28 gpf (4.8 Lpf) OR LESS.

VITREOUS CHINA TOILET