





# Maxwell® 1.28 Wall Hung, Elongated **Back Outlet Toilet**

## **Features:**

- 1.28 gpf/4.8 Lpf high efficiency twopiece toilet
- · Wall hung back outlet
- Elongated bowl
- Dual-fed siphon jet
- Pilot fill valve
- 3" flush valve
- · Color matched tank lever
- Does not include bolts or caps
- Right-Hand Tank (28-970-97), Sold Separately

## **Dimensions:**

Height30 1/2"
Width17 1/4"
Depth27"
Rough-in 4"
Water Surface from Rim 5 1/4"
Trapway (min)1 3/4"
Water Surface $9.7/8'' \times 7.1/4''$
Water Seal2 5/8"
Shipping Weight 80 lbs

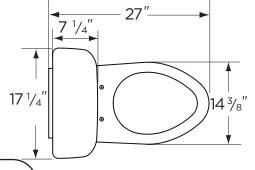


**Specifications:** Bowl — #21-970 Elongated Seat not included

Tank - #28-970

# Warranty:

• Limited Lifetime Warranty- see website for detailed warranty information



30 1/2" . 15 ¾"

VITREOUS CHINA

**TOILET** 20-021

THIS FIXTURE QUALIFIES ACCORDING TO ASME TEST PROCEDURES AS A HIGH **EFFICIENCY WATER CLOSET** WITH AN AVERAGE CONSUMPTION OF 1.28 gpf (4.8 Lpf) OR LESS.



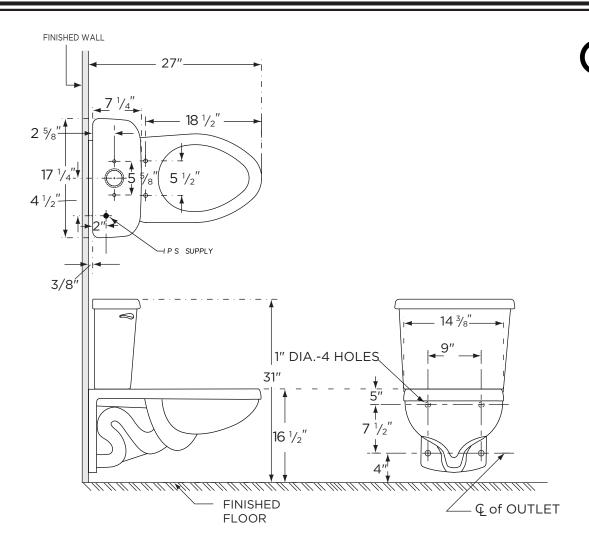


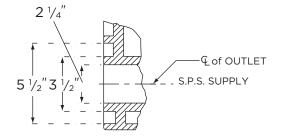


www.gerberonline.com



Wall Hung, Elongated Back Outlet (Bowl 21-970 with Tank 28-970)





#### NOTES:

All dimensions are in inches.

Illustrations may not be drawn to scale.

### **IMPORTANT:**

Dimensions of fixtures are nominal and may vary within the range of tolerances established by ASME Standard A 112.19.2.

THIS FIXTURE QUALIFIES ACCORDING TO ASME TEST PROCEDURES AS A HIGH EFFICIENCY WATER CLOSET WITH AN AVERAGE CONSUMPTION OF 1.28 gpf (4.8 Lpf) OR LESS.

VITREOUS CHINA TOILET