

### TOWN SQUARE®

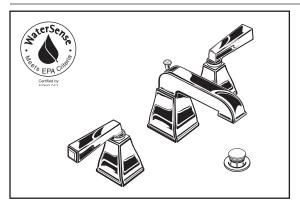
## TWO-HANDLE WIDESPREAD LAVATORY FAUCET

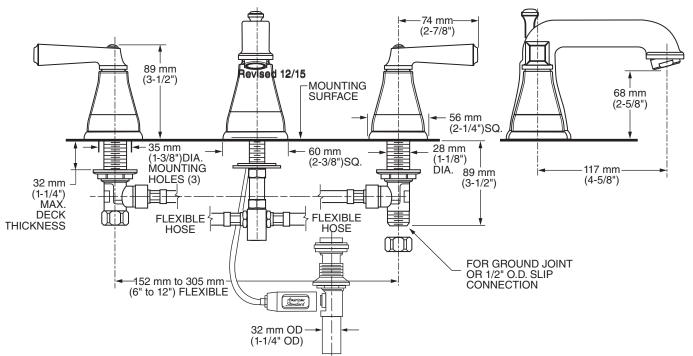
WITH BRASS SPOUT

# **MODEL NUMBER:**

☐ 2555.801 Town Square Widespread

Pop-up drain. Metal lever handles.





#### **GENERAL DESCRIPTION:**

Cast brass valve bodies with flexible hose connections for 6" to 12" (152 to 305 mm) installations. 1/4 turn washerless ceramic disc valve cartridges. Cast brass spout. One-half inch male inlet shanks with brass coupling nuts. 20 inch (500 mm) long flexible stainless steel drain cable is pre-assembled to spout. Metal Speed Connect® drain body with 1-1/4 inch (32 mm) tail piece. 1.2 gpm/4.5 L/min. maximum flow rate.

#### **PRODUCT FEATURES:**

Brass Construction: Durable. Easy to clean. Ideal for prolonged contact with water. Provides the finest surface for application of colors and finishes.

Ceramic Disc Valve Cartridge: Assures a lifetime of drip-free performance.

#### **Exclusive Speed Connect Metal Drain:**

- Fewer parts. Installs in less time.
- No adjustments required seals the first time, every time.
- Flexible stainless steel cable installs effortlessly in tight spaces.

**Lead Free:** Faucet contains ≤ 0.25% total lead content by weighted average.

#### SUGGESTED SPECIFICATION

Two-handle widespread lavatory faucet shall feature cast brass valve bodies with flexible hose connections for 6" to 12" installations. Shall also feature 1/4 turn washerless ceramic disc valve cartridges. Shall also feature a metal drain body with stainless steel cable actuation. Fitting shall be American Standard Model #2555.801.\_\_

© 2017 AS America. Inc. Revised 5/17



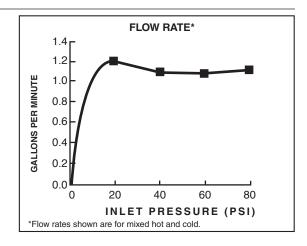
## **TOWN SQUARE®**

# TWO-HANDLE WIDESPREAD LAVATORY FAUCET WITH BRASS SPOUT

#### **CODES AND STANDARDS**

These products meet or exceed the following codes and standards:

ANSI A117.1 ASME A112.18.1 CSA B125.1 NSF 61/Section 9 and Annex G



			Finish Options	
			Polished Chrome	PVD Brushed Nickel
Product Number	Description		002	295
2555.801	Town Square Widespread with metal Speed Connect® pop-up drain.  Metal lever handles.	À		



Meets the American Disabilities Act Guidelines and **ANSI A117.1** Requirements for the physically challenged.

AERATOR MODIFICATIONS***	Parts Suffix**
0.5 gpm (1.9 Lpm) PCA* Spray	F05
1.0 gpm (3.8 Lpm) PCA Aerator	F10

AVAILABLE I	Suffix**	
	Less Pop-Up Drain Less Hole	LDH

© 2017 AS America, Inc. Revised 5/17

<sup>\*</sup>PCA — Pressure Compensating

<sup>\*\*</sup>To modify a product, add suffix after the 4th digit (ex. 2064**F05**101.002)

<sup>\*\*\*</sup>Modified product models are **NOT** WaterSense certified.